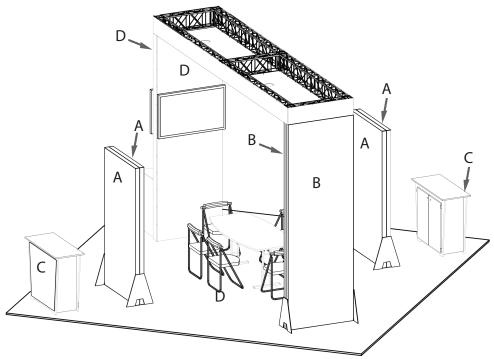
20' x 20' ISLAND • Total height 12'5.5"

20x20 LIGHTBOX rental design to include:

- (1) 11'6" tall x 46" wide double sided lightbox
- (1) Brushed aluminum ceiling with LED downlighting
- (1) 11'6" tall by 46" wide doublesided graphic tower with 2 built in monitor mounts
- (2) 92" tall x 46" Freestanding Doublesided lightboxes
- (2) "EV2" locking standalone counter, 46"w x 20"d black laminate top
- (1) 4' Locking Box counter

CHOICE of black, white, or gray sintra provided standard for all solid infill walls that do not have graphics, unless described otherwise *White laminate standard for counter sides and standalone counter front and sides

Consult your account rep for options. Additional elements, merchandising and graphics are available



GRAPHICS PACKAGE A TO INCLUDE

A. - (4) 46" w x 92" h Backlit fabric graphic required

B. - (2) 46" w x 138" h Backlit fabric graphic required

C. - (2) 40"w x 35"h Counter Graphic

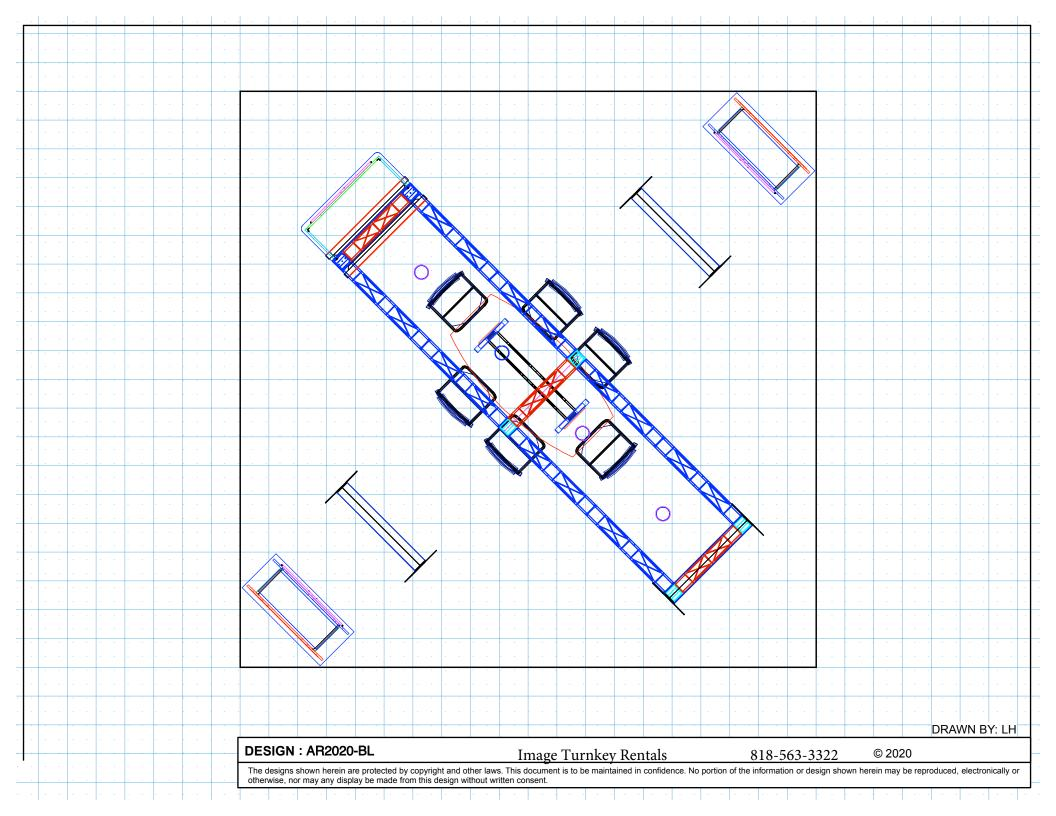
GRAPHICS PACKAGE A TO INCLUDE

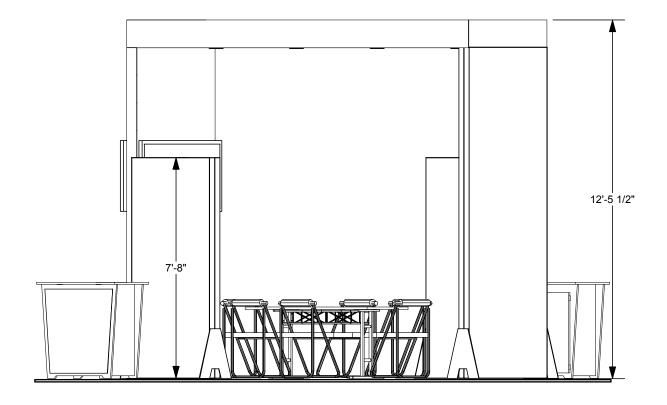
Package A, Plus

D. - (2) 46" w x 138" h printed sintra panel

DESIGN PRICING DOES NOT INCLUDE chairs, benches, tables, computers, monitors/cables, and carpet. Additional elements, merchandising and graphics are available through your account representative.

Please follow our graphic file submission guidelines for all printed elements to avoid resubmission requests and delay. Allow at least 10 business days for graphic production.





DRAWN BY: LH